JP-HOLDINGS, INC.

Financial Results for the 3Q of Fiscal Year ending March 2019



Company Profile

Company Name	JP-HOLDINGS, INC.
Listed Market	First Section of the Tokyo Stock Exchange (Securities code: 2749)
Location	Head Office: 17F Chikusa New Tower Bldg., 3-15-31 Aoi, Higashi-ku, Nagoya-shi Aichi Tokyo Office: 5F Shinagawa Season Terrace, 1-2-70 Konan, Minato-ku Tokyo
Date of Establishment	March 31, 1993
Capital	1,603.955 million yen
Representative	Koichiro Furukawa, President and Representative Director
No. of Employees	Employees: 3,468 / Part-time workers: 2,373 *As of Decend 2018
	Japan Nursery Service Inc. (Capital stock: 99 million yen / Wholly owned subsidiary)
	J Kitchen Inc. (Capital stock: 10 million yen / Wholly owned subsidiary)
	J Cast Inc. (Capital stock: 10.4 million yen / Wholly owned subsidiary)
Consolidated Subsidiaries	J Planning Sale Inc. (Capital stock: 10 million yen / Wholly owned subsidiary)
	Japan Nursery Institute for General Research Inc. (Capital stock: 10 million yen / Wholly owned subsidiary)
	Amenity Life Inc. (Capital stock: 70 million yen / Wholly owned subsidiary)
	COHAS VIETNAM CO., LTD (Capital stock: 6,834,million VND / Wholly owned subsidiary)
	Nursery Service (Japan Nursery Service, Amenity Life, and COHAS VIETNAM)
	Gymnastics, English and Eurhythmics Schools Contracting Service (J Cast)
Business Areas	Food Service (J Kitchen)
	Distribution Service (J Planning Sale)
	Researching , Training and Consulting Service (Japan Nursery Institute for General Research)



Company Overview

Corporate Philosophy

Corporate Message

For the smiles of children...

Smiles of children: This is our pride that cannot be replaced. We always provide childcare where children who will lead the future can develop generosity as well as words and emotions to express themselves in a safe environment.

We strive for continual self-improvement to be models to children. We also strive to connect with children with passion and a sense of responsibility, and to acquire strong ethical values and social conscience.

Management Philosophy

- 1. Number one priority: Safety and security
- 2. Childcare that remains memorable forever to users
- 3. Provision of high-quality services needed by users
- 4. Creation of work-friendly environments

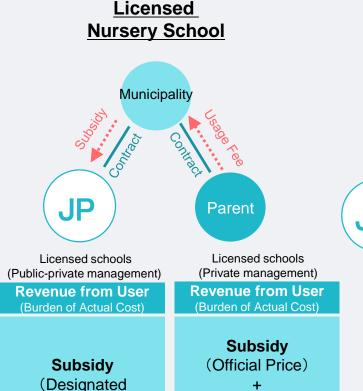


Business Summary

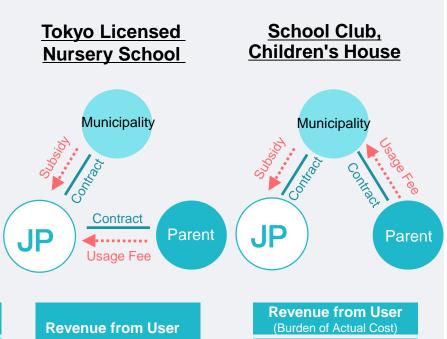
Operation of Childrearing Facilities (Public and Private)

Public Facilities = Subsidy from Gov't and Municipalities









(Childcare Charge + **Burden of Actual Cost)**

Subsidy (Tokyo Met. Gov't) (Addition by Municipality) *depends on municipality

Subsidy (Designated Management Fee) or (Trustee Fee) **depends on municipality

Private Facilities

= Subsidy from Gov't and Municipalities (No

Private School Club



Revenue from User (Childcare Charge + **Burden of Actual** Cost)

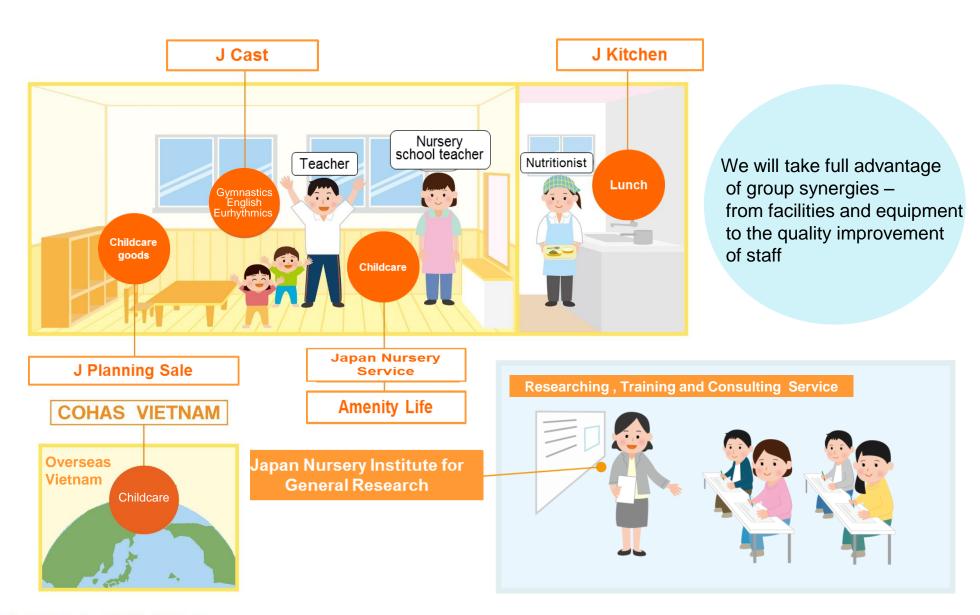
Management Fee)

*depends on municipality

Contract

Structure of Sales

Image of JP Holdings' Group Structure



3Q FY3/19 Results

3Q FY3/19 Financial Highlights (1)

Net sales increased YoY mainly due to the opening of new facilities, an increase in the number of children accepted at existing facilities, and an increase in rent subsidies at some existing facilities.

```
Net sales 21,589 million yen (YoY+9.2%)
```

Operating income increased YoY thanks to the increased sales of existing facilities stated above and the decreased expenses related to the General Meeting of Shareholders, although operating income were pushed down by these factors; the increase in recruitment expenses and expenses related to corporate dormitories associated, and the placement of nursery teachers at various facilities ahead of the timing of the acceptance of children.

<u>Ordinary income</u> and <u>net income attributable to owners of parent</u> increased YoY, thanks to an increase in non-operating revenues owing to increased subsidies associated with an increase in users of the corporate dormitory.

```
Operating income 668 million yen (YoY+4.9%)
Ordinary income 967 million yen (YoY+13.1%)
Net income attributable to owners of parent 580 million yen (YoY+19.9%)
```

Consolidated earnings forecast

Will implement organizational and business structure reforms aimed at improving management efficiency, and provide better quality child-raising services and contribute broadly to society.

```
Net sales 30,001 million yen (YoY+12.0%)

Operating income 1,847 million yen (YoY+41.8%)

Ordinary income 2,196 million yen (YoY+38.8%)

Net income attributable to owners of parent 980 million yen (YoY+7.7%)
```

3Q FY3/19 Financial Highlights (2)

	3Q FY3/18	3Q FY3/19	Change	Year on Year Comparison (%)
Net sales (million yen)	19,771	21,589	1,818	9.2
Operating income (million yen)	637	668	31	4.9
Ordinary income (million yen)	855	967	112	13.1
Net income attributable to owners of parent (million yen)	484	580	96	19.9
Net income per share (yen)	5.70	6.76	1.06	_
Net assets per share (yen)	85.53	94.30	8.77	_
Shareholders' equity ratio (%)	28.0	30.1	2.1	_

^{*&}quot;Partial Amendment of Accounting Standard for Tax Effect Accounting" and other regulations have been applied from the first quarter of the current fiscal year, As for numbers of cumulative previous 2Q period is retroactively rectified by this accounting standard.

3Q FY3/19 Profit and Loss Statement

	3Q F	Y3/18	3Q F	Y3/19	Year on Year Comparison		
	Amount (Million Yen)	Component Ratio (%)	Amount (Million Yen)	Component Ratio (%)	Amount (Million Yen)	Rate of Change (%)	
Net sales	19,771	100.0	21,589	100.0	1,818	9.2	
Cost of sales	17,018	86.1	18,867	87.4	1,849	10.9	
Gross profit	2,753	13.9	2,722	12.6	- 30	- 1.1	
SG & A expenses	2,116	10.7	2,054	9.5	- 61	- 2.9	
Operating income	637	3.2	668	3.1	31	4.9	
Non-operating revenues	276	1.4	434	2.0	157	57.1	
Non-operating expenses	57	0.3	134	0.6	76	132.3	
Ordinary income	855	4.3	967	4.5	112	13.1	
Net income attributable to owners of parent	484	2.5	580	2.7	96	19.9	

3Q FY3/19 Balance Sheet

	FY3/18 (Million Yen)	3Q FY3/19 (Million Yen)	Amount of Change (Million Yen)
Total current assets	7,885	9,974	2,088
Cash and deposits	4,455	6,700	2,244
Accounts receivable - other	2,169	2,121	- 48
Total fixed assets	17,873	17,029	- 843
Total tangible fixed assets	10,101	9,368	- 733
Total intangible fixed assets	473	383	- 90
Total Investments and other assets	7,297	7,277	- 20
Total assets	25,758	27,004	1,245
Total Current liabilities	8,208	8,408	199
Short-term loans payable	1,500	2,422	922
Current portion of long-term loans payable	2,485	2,163	- 322
Accounts payable - other	1,584	1,378	- 205
Total fixed liabilities	9,793	10,464	670
Long-term loans payable	8,934	9,552	618
Total liabilities	18,002	18,872	870
Total net assets	7,756	8,131	374
Total liabilities and net assets	25,758	27,004	1,245

^{*&}quot;Partial Amendment of Accounting Standard for Tax Effect Accounting" and other regulations have been applied from the first quarter of the current fiscal year, As for numbers of cumulative previous 1Q period is retroactively rectified by this accounting standard.



FY3/19 Forecast

	FY3/18 Actual	FY3/19 Forecast	Change	Year on Year Comparison (%)
Net sales (million yen)	26,779	30,001	3,222	12.0
Operating income (million yen)	1,303	1,847	544	41.8
Ordinary income (million yen)	1,582	2,196	614	38.8
Net income attributable to owners of parent (million yen)	910	980	69	7.7
Net income per share (yen)	10.70	11.52	0.82	7.7
Dividends (yen)	3.50	3.50	0.00	0.0
Dividend payout ratio (%)	32.7	30.4	_	_

FY3/19 New Openings

FY 3/19 New Openings

Nursery Schools

School Clubs

: 21 Total

*Nakano-Ehara Kids' Club, Nakano Municipal Saginomiya School Club, Nakano Municipal Yamato School Club and Kita Municipal Akabanenishi 5-chome Children's House closed on the last day of March 2018.

Okinawa:

- 2 company-led nurseries
- · Asc Akebonokaiho Nursery School
- · Asc Noborikawa Nursery School

Shiga:

- 1 licensed nursery school
- · Asc Wani Nursery School

Kanagawa:

3 licensed nursery schools

· Asc Minowa Nursery School

· Asc Kugenumakita Nursery School

• GENKIDS Shinkoyasu Nursery School

Tokyo:

- 7 licensed nursery schools
- Koto-ku Minamisuna No.4 Nursery School
- Asc Kanamecho Nursery School
- Asc Toneri Nursery School
- Asc Higashikasai Nursery School
- Asc Fuchuhonmachi Nursery School
- Asc Minamikugahara Nursery School
- Asc Yakuoji Nursery School
- 2 small-scale nursery schools
- Asc Toyotama 1-chome Nursery School A
- Asc Toyotama 1-chome Nursery School B

Tokyo:

- 4 school clubs
- · Koiimachi Kids' Club
- Taisho Primary School After School Club
- · Chofu Municipal Chowa Primary School, School Club
- Wakuwaku Takinogawa Momiji School Club

Osaka:

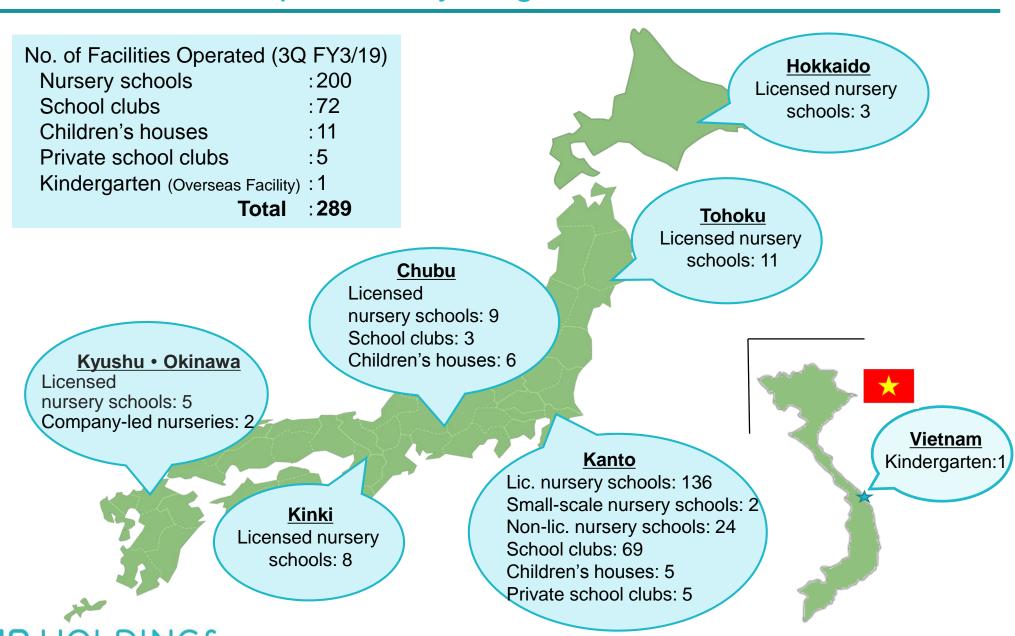
- 1 licensed nursery school
- · Asc Soneminami Nursery School

Chiba:

- 1 licensed nursery school
- · Asc Otakanomori Nursery School



No. of Facilities Operated by Region

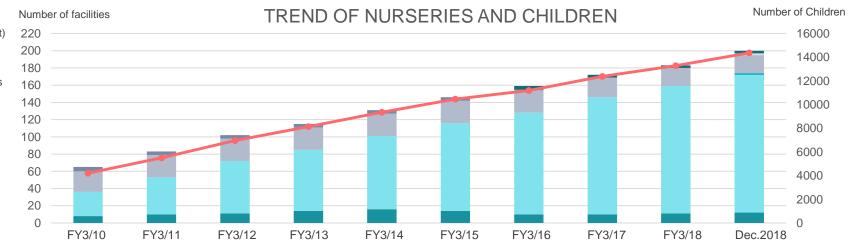


No. of Facilities Operated

	FY3/10	FY3/11	FY3/12	FY3/13	FY3/14	FY3/15	FY3/16	FY3/17	FY3/18	As at Dec. 2018
Licensed Nursery Schools (Public-private management)	8	10	11	14	16	14	10	10	11	12
Licensed Nursery Schools (Private management)	28	43	61	71	85	102	118	136	148	160
Small-scale Nursery Schools	0	0	0	0	0	0	0	0	0	2
Tokyo Licensed Schools	24	26	26	26	26	26	26	23	21	21
Company-led Nurseries	0	0	0	0	0	0	0	0	0	2
Non-licensed Municipality Authorized	5	4	4	4	4	4	1	0	0	0
Non-licensed Othernon-licensed	0	0	0	0	0	0	4	3	3	3
Joint Establishment with Amusement Facilities	1	0	0	0	0	0	0	0	0	0
School Clubs	26	37	39	40	43	46	55	63	71	72
Children's Houses	6	9	7	8	8	8	10	12	12	11
Private School Clubs	0	0	0	0	0	0	0	4	5	5
Overseas Facility	0	0	0	0	0	0	0	0	1	1
Total	98	129	148	163	182	200	224	251	272	289

^{*}We reviewed the count by management structure in the 2Q of FY3/16 and changed three licensed schools (private-public management) to other non-licensed nursery schools

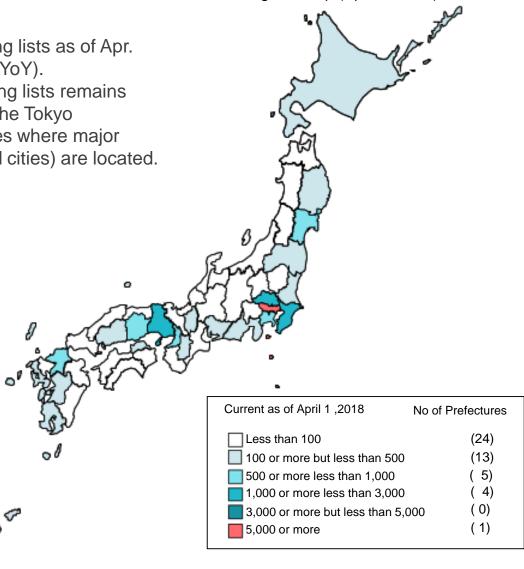




Business Environment and Our Maneuvers

Current Waiting List Situation

The number of children on waiting lists as of Apr. 2018 is 19,895 (6,186 decrease YoY). The problem of children on waiting lists remains serious. This is especially so in the Tokyo metropolitan area and prefectures where major cities (e.g. ordinance-designated cities) are located. (Refer to the map on the right.)



National Waiting List Map (April 1, 2018)

	No. of Children
Prefecture	on the waiting
Hokkaido	List 129
Aomori	0
Iwate	145
Miyagi	613
Akita	37
Yamagata	46
Fukushima	371
Ibaraki	386
	41
Tochigi Gunma	28
Saitama	1,552
Chiba	1,392
Tokyo	5,414
Kanagawa	3,414 864
Niigata	1
Toyama	
Ishikawa	0
Fukui	0 18
Yamanashi	0 50
Nagano Gifu	30
Shizuoka	325
Aichi	238
Mie	80 439
Shiga Kyoto	439 75
Osaka	75 677
Hyogo	1,988
Nara	201
Wakayama	16
Tottori Shimane	0 30
Okayama	698
Hiroshima	207
Yamaguchi	
Tokushima	36 33
Kagawa	108
Ehime	49
Kochi	51
Fukuoka	995
Saga	33
Nagasaki Kumamoto	157 182
Oita	13
Miyazaki	63
Kagoshima	244
Okinawa	1,870
Total	19,895
i otai	19,095
	17

Source: Ministry of Health, Labour and Welfare's Nursery School Situation Summary (April 1, 2018)

Gov't Efforts to Eliminate Waiting Lists(1)

Day Care Waiting List Elimination (accelerated plan)

(Enacted April 2013)

Create 400,000 new day care spots between 2013 and 2017-end

Secure Extra Day Carers Plan

(Enacted Jan 2015)

Secure 70,000 new qualified day carers by the 2017-end

Urgent Measures to achieve 100mn Total Active Society

(Compiled in Nov 2015)

Expand the 2017-end target of 400,000 day care places to **500,000** including **90,000** day carers to accommodate this

Urgent Acceleration to Eliminate Day Care Waiting Lists Plan

(Announced Mar 2016)

Coordinating cities/pref. to actively drive plans to eliminate child day care waiting lists by:

- ①Speed up understanding of current situation ④Strengthen/expand current business further
- 3 Ensure the promotion of facility expansion

Dynamic Engagement of All Citizens Plan

(June 2016 Cabinet decision)

Improve salaries of day carers by 2%

Eliminate gap between child care providers with skills and experiences and female workers across all industries

Action Plan for Seamless Nursery Service

(Announced Sep 2016)

Supporting municipals engage in seamlessly eliminating child day care waiting lists with the following measures:

- ①Further promotion of facilities construction and securing nursery staff
- ②Introduce a nursery reservation system for infants after mothers' childcare leave
- ③Deploy nursery concierges who can satisfy parents' needs
- 4 Clarify the exemption of property tax on lenders to nurseries



Prime Minister's Office home page- "Preventing Child day care waiting lists – working to create an environment of raising children in peace *Translated by JPHD



Gov't Efforts to Eliminate Waiting Lists(2)

Plan for Raising Children in Peace of Mind

(Announced Jun 22, 2017)

Secured budget for c.220 thousand children in 2 years and aim to eliminate day care waiting lists by the end of FY2020 at the latest

In addition, prepare capacity of c.320 thousand children to cope with an 80% employment rate of women by the end of FY2022

"Main contents of 6 assistant packages"

New Economic Policy Package

(Dec 8,2017, Cabinet decision)

"Human Resources Development Revolution"

Free early childhood education

- Free fees with all children between the ages of 3 and 5 who attend kindergartens and nurseries
- For the children under the age of 2, households with exemption of municipal residence tax will be covered with free fees Start from Apr. 2019 partially, and fully realize from Apr. 2020 Elimination of childcare placement waiting lists
- Bring forward the implementation of "Plan for Raising Children in Peace of Mind" and offer 320 thousands child care places by the end of 2020
- Further wage increase by 1 %(equivalent to 3,000 ¥/m) will be made from Apr. 2019

Basic Policy on Economic and Fiscal Management and Reform 2018

(Jun. 15,2018, Cabinet decision)

Realization and expansion of human resources development revolution

- •Instead of Implementation on Apr. 2019 and Apr. 2020 step by step, aim to implement full free fees measures from Oct. 2019
- In addition to free fees measures for kindergartens, nurseries, centers for early childfood education and care indicated in "New Economic Policy Package", custody childcare in kindergartens and unlicensed childcare institutions are included as target of free fees if necessity of childcare is recognized.

Expanded needs of nurseries

Enhancement of securing nursery teachers

Full implementation is advanced half a year according to consumption tax increase



Source: Ministry of Health, Labour and Welfare's Plan for Raising Children in Peace of Mind Cabinet Office, New Economic Policy Package
Cabinet Office. Basic Policy on Economic and Fiscal Management and Reform 2018

Cabinet Office, Basic Policy on Economic and Fiscal Management and Reform 2018
*Translated by JPHD

Action plan of Tokyo Metropolitan Gov't for eliminating child day care waiting lists

Additional plan for eliminating child day care waiting lists

Announced by Bureau of Social Welfare and Public Health and Bureau of Industrial and Labor Affairs on Sept. 15th 2017

First Pillar: Promote setting up of nurseries etc.

- 1. Expand subsidy on rent : Extend the support period of rent subsidy beyond 6 years after opening
- **2. Support companies which tackle enterprise driven nurseries**: Assist on expenses for fixtures necessary for opening nurseries and those out of scope for national subsidy [Max. amount: 3 million yen]
- **3. Support to secure and expand regional frame of enterprise driven nurseries**: Add regional frame of enterprise driven nurseries for career-up subsidy on nurseries, school teachers etc. and assist salary increase of workers of enterprise driven nurseries.
- **4. Fulfill subsidy on demand of municipalities**: In case of setting up nurseries by utilizing rental facilities, assist expense to equip soundproof walls etc. (Unique initiative of Tokyo Metropolitan Gov't)

 [Max. amount: 6.444 million yen—Subsidiary rate:1/2]

Second Pillar: Secure Personnel

- 5. Promote ICT in nurseries etc. to reduce burden of workers in childrearing: Initiate assistance on introducing nursery operation support system taking into account termination of national subsidy (Unique initiative of Tokyo Metropolitan Gov't) [Max. amount: 2 million yen]
- 6. Expand enterprises to lend to students to be nursery school teachers etc. to secure nursery school teachers:

 Expand reserve fund for re-employment, expand loan amount to hire more than 2 assistant workers in nursery, and assist on usage fee of enterprise to look after children of nursery school teachers

Third Pillar: Fulfill assistance on users

7. Further enhance countermeasures for safety of children in nurseries etc. : Assist introducing equipment such as remote monitoring and baby sensor. [Max. amount : 1 million yen]

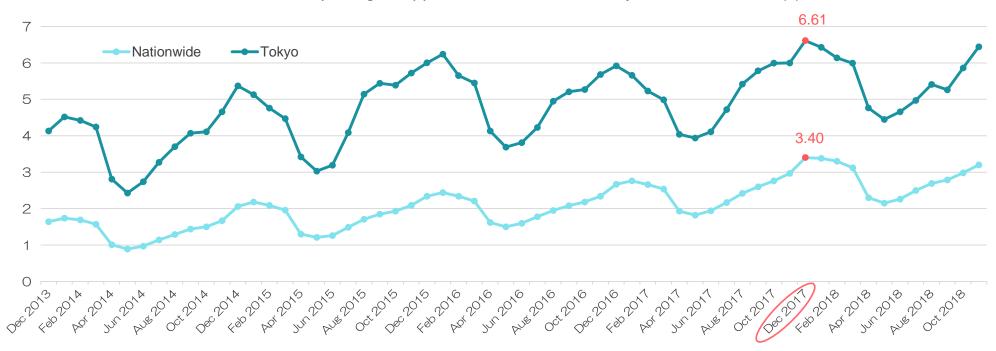
Resource: Press Release dated September 15, 2017 by Bureau of Social Welfare and Public Health and Bureau of Industrial and Labor Affairs, Tokyo Metropolitan Government *Translated by JPHD



Current Nursery School Teacher Shortage Situation(2)

- The effective opening to application ratio for nursery school teachers remains at a high level. There continues to be a shortage of nursery school teachers on a nationwide scale.
- ► The effective opening to application ratio for nursery school teachers in Tokyo is over 6-fold. The employment situation in the metropolitan area remains extremely difficult.

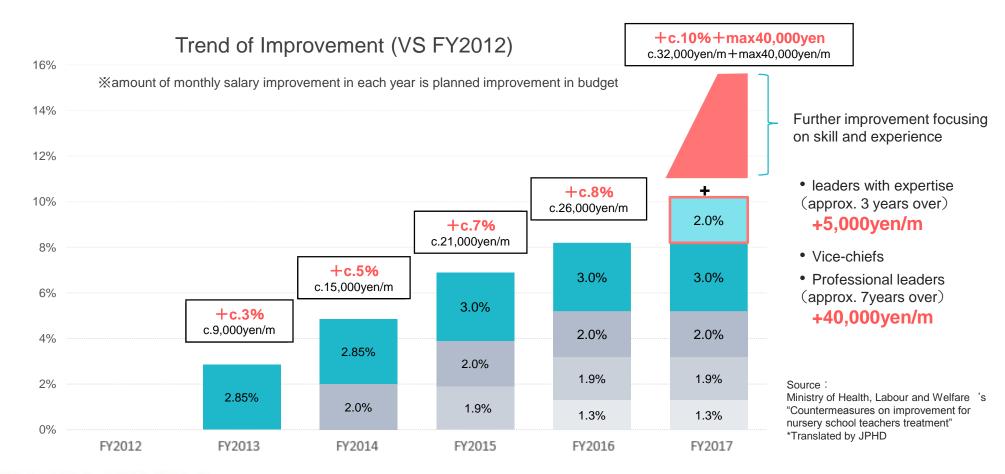
Effective Opening to Application Ratio for Nursery School Teachers (x)



Source: Ministry of Health, Labour and Welfare Employment Security Bureau's General job placements (Report on Employment Service)

Trend of improvement for nursery school teachers treatment by Gov't

- On Dec 22 2016, Cabinet decided Gov't budget plan for FY2017
- Besides a 2% (c. 6,000 yen/month) increase in salary for all personnel, the plan adds 5,000 yen for leaders with expertise and 40,000 yen/month for senior personnel



Treatment Improvement by Municipalities

Tokyo Metropolitan Government

Improve wages by an average 21,000 yen or equivalent monthly for nursery school teachers from FY2017

Chiba Prefecture

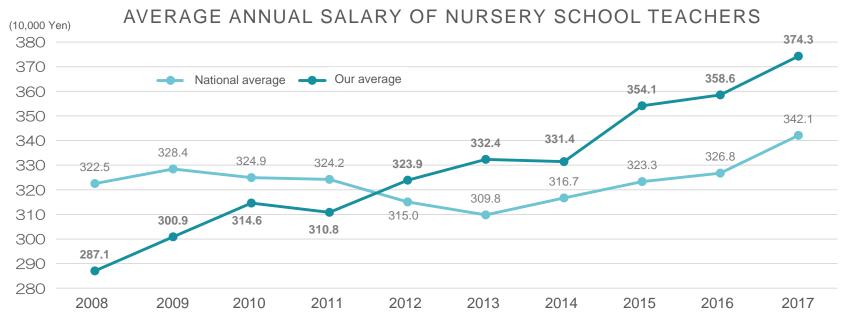
Add 20,000 yen monthly for nursery school teachers as wage assistance from FY2017 (1/2 of improvement assisted by municipalities (In case of designated cities: 1/4)) [Treatment improvement for nursery school teachers]
¥550mn (Supplementary budget plan FY2017)
¥1260mn (Budget plan FY2018)

Source:

Bureau of Finance, Tokyo Metropolitan Government "Summary of FY2017 Budget Plan of Tokyo" "Summary of FY2018 Budget Plan of Tokyo" Chiba Prefectural Government "FY2017 Supplementary Budget Plan as of June 2017 Documents on Main Policies" "Summary of FY2018 Budget Plan of Chiba" *Summarized and translated by JPHD

Our Plan to Secure Nursery School Teachers (1)

- Utilize national and municipal subsidy and continue to improve wages.
- From Nov 2017, additional measures were introduced **Provided retroactively from Apr. 2017
 - (1)Implemented salary increase by regions(Max 480 thousand ¥/y)
 - (2) Newly invented salary by roles (Max 480 thousand ¥/y)
 - (3) Salary increase for directors and chiefs of nurseries (300 thousand ¥/y)
- ▶ In FY03/2018, the company paid an annual salary of 3.74 M¥ (average age:32.2) versus the national average of 3.42 M¥ (average age:35.8)



As for national average, JPHD made numbers based on Ministry of Health, Labour and Welfare
 "Basic Survey on Wage Structure"



Contractual cash earnings as of each June J × 12+ Annual special cash earnings of each previous year J × JPHD's average annual salary is based on full year base.

Our Plan to Secure Nursery School Teachers(2)

Enhance recruitment

- Hold seminars and bus tours to visit nurseries according to career level around Japan
- Provide employment support money
- Arouse interest for potential nursery school teachers by recruiting short time or late time workers who have segmented needs

Acquire qualification of childcare

- Started a benefit scholarship system from FY3/16. This supports those aspiring to be nursery school teachers from their student days and leads to their desire to join our company.
- Started training course recruitment for those who are unqualified but who are looking to pass the national test at our company from FY3/16.
- Expanded recruitment of kindergarten teachers who are willing to become qualified nursery staffs with sponsored support.

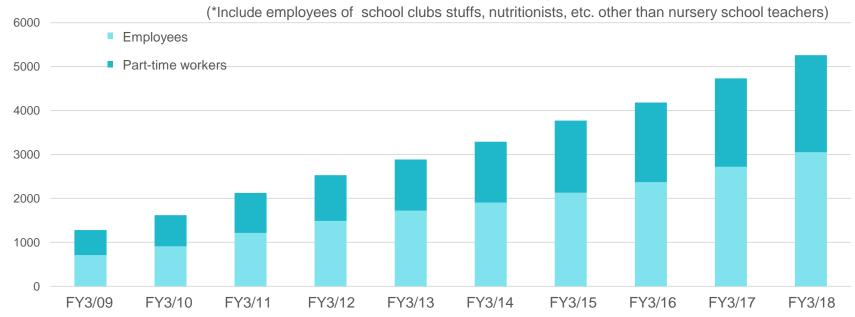
Mitigate burden

- Reduce the daily burdens on day carers by employing administration staff and janitors
- Reduce burden of office works through ICT
- Allocate part time workers specifying to late time of a day and reduce burden of regular employees

Recruitment of Nursery School Teachers

					FY	3/19	
		FY3/16 FY3/17		FY3/18	Joined on Apr.1	Joined during the period (as of Dec. end)	
Nursery School	New Graduates	178	197	247	276	_	* After joining JPHD non qualified graduates are expected and assisted to acquire
Teacher	Mid career employment	219	241	327	224	86	nursery school teacher qualification. Started this recruitment style from FY2016
Non qualified	New Graduates	_	23	32	46	_	* Includes seconded employees to associated companies.

Trend of Employee Numbers in Childrearing Business



JP Holdings' Strengths

JP Holdings' Strengths (1)

Safety Management Creation of a specialized department focused on safety management.

- Structure to share accident cases
- Security control by auto-lock and emergency call equipment
- Safe facilities protected by cushioned floor, doors with finger jam prevention
- AED deployment in all facilities
- Emergency lifesaving training for all staff members
- Development of various manuals (e.g. how to deal with disasters and abuse)



- Hand made lunch with event and local foods
- Cooking in nursery
- Dietary education activity support by food and agriculture guidance teams



Gymnastics, English and eurhythmics courses



Facility patrol support by development support teams

JP Holdings' Strengths (2)

Human Resources Development

- Training courses over 100 annually
- Oversea training in advanced countries in nursery education such as Germany and New Zealand
- Introduce E-learning to unify and improve quality of childrearing

Working Environment

- Reduce burden of office works through ICT
- Multi-layered follow system by tutor, manager and supervisor

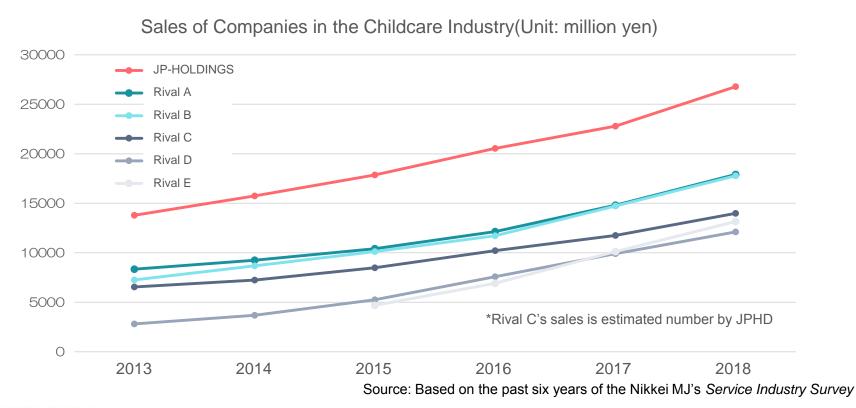
Cost Management

 Central purchasing of nursery related goods by utilizing our scale merit



JP Holdings is the largest operator in the Industry

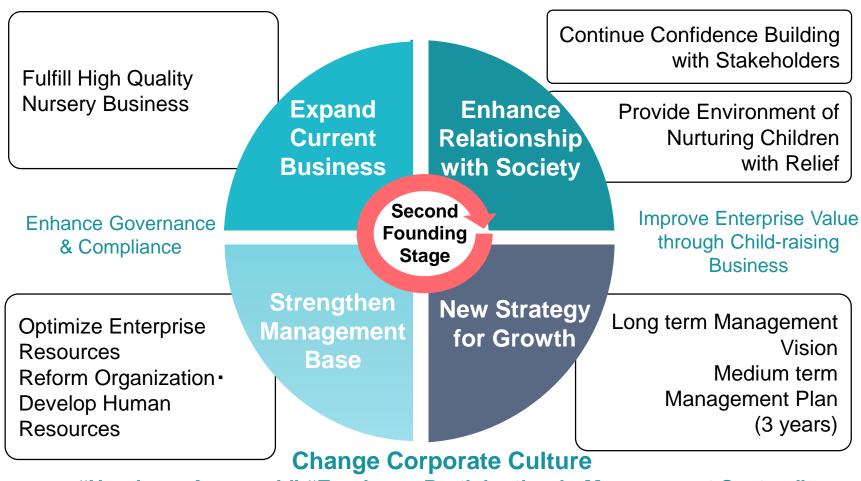
- We have significantly pulled away from our rivals to stay as the largest operator in the industry. We have held the number one spot for sales in the childcare services industry for the past five years in a row.
- **Our strengths** lie in the wealth of our management, results (number, scale, location and form), our relationship with major municipalities in Japan and management that makes the maximum use of economies of scale to achieve a reduction in costs.



Long-term Management Vision 2025 and Medium-term Management Plan

New Management

Policy of New Management



"Hands on Approach" "Employee Participation in Management System" "Friendly Working Environment"

New Management

Aim and Principles of New Management

Enhance Governance and Improve Enterprise Value

Establish New Management

3 Outside Directors and 5 Audit & Supervisory Board Members (1 Full-time, 4 Outsides) were elected at the Extraordinary Shareholders Meeting on Oct. 24, 2018.



Enhance
Governance & Compliance



Improve Enterprise Value

Significant Decrease of Executive Compensation

To cope with confusion in management, cut off 50% of executive compensation

Achieve Good Relationship with Stakeholders

Open Enterprise Information Actively for Confidence Building with Stakeholders and Improve Enterprise Value

Strengthen Group Salesforce and Organizational Skills

Build Organization in which Affiliates Can Share Group Strategy and Measures and Act Integrally

Revise Personnel System

Recognize Human Resources as Most Important Asset for Corporate, Implement Fair Evaluation, Further Enhance Ranking System and Training

Fulfill High Quality Child-raising

To Receive Many Children to Cope with Children on Waiting Lists Is Our Mission and Enhance Measures to Become Selected Nurseries

New Management

Provide High Quality Child Raising Services



Act Hands On Approach

Promote Operations Reform based on Hands On Approach

Fulfill Friendly Working Environment Improve Employees Motivation

Field Research

Review Personnel System

Reduce burden of office works through ICT

Human Resources Development (Strengthen Education)

Problems Solving in the Field

[Interview by Directors]

Directors go round nurseries and hear voices of staffs to find tasks and problems

Tasks

- 1 Increase of young staffs
- 2 Less mid level staffs
- 3 Care for new managers
- 4) Work style reform

Countermeasures

- Expand training system according to staff's status
- Enhance mid-career recruiting (Utilize recommendation by employees)
- Review roles of nursery school teachers by their hired style

Proposals to Municipalities

 Proposal for arrangement of licensed nurseries (Cooperation with Japan Childcare Association)



New Management "Work Style Reforms"

Basic Concept JP Holdings tackle with "Work Style Reform" as entire company to become "Most Friendly Working Company" and promote the improvement of operations and working environment.

Measures based on voices of fields

Efficient Operations and Improvement of Working Environment

- •Establish committee for efficient operations and improve working environment
- Establish committees targeting reform and improvement to formulate various measures and systems

Transmit and Share Information

 Utilize internal meetings and PR to fulfill educational activities and sharing know-how

Awareness Raising

Business Reform

System
Reform and
Infrastructure
Development

Revise Personnel System

- Enable career up in system
- Revise warfare system
- Revise work system

Infrastructure Development

- Equip IT system
- •ICT etc.

Fulfill Friendly Working Environment Improve Employees Motivation

Business Environment

Measures to Cope with Current and Future Changes of Environment

■ Children on Waiting Lists Present to Future

- Demand of nursery is increasing because of women's participation in society and this issue becomes serious
- In the future children on waiting lists will decrease by countermeasures of government and municipal units, impact of declining birthrate

■ Change of Child-raising Style due to Women's Participation in Society

- Women's participation is increasing every year and even in rural areas dual income families are increasing
- Fathers' involvement(child-care leave) is increasing

Measures of Government and Municipal Units

- Various measures are promoted in advance to eliminate children on waiting lists
- ·Further salary increase for teachers
- •Free fees measures(Oct. 2019)

Measures to Cope wit Change of Environment

Qualitative Improvement of Child-raising

Establish New Child-raising Business

Measures to Avoid Impact from Outside

■ Declining Birth Rate

- •In spite of gov't measures birth rate is declining
- •Combined with aging problem, demographic difference between Tokyo metropolitan area and rural area exists

■Complex Environment

- Currently cope with needs to solve children on waiting lists issue, but in the future forecast serious competitive environment due to impact of declining birth rate etc.
- ·Seek to exit from homogenization

■ Problems of Child-raising Business

•Performance is impacted by number of children, gov't and municipal policies, regulation changes such as declining birth rate, decreasing children on waiting lists, change of subsidy etc.

Long-term Management Vision

Long-term Management Vision 2025: Fulfill Consolidated Sales 100 BYen

Priority Measures to Fulfill Management Vision

Further Qualitative Growth of Child-raising

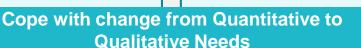
Expand Existing Business

Strengthen
Management
through Business
Structure Reforms

Create New Business Value







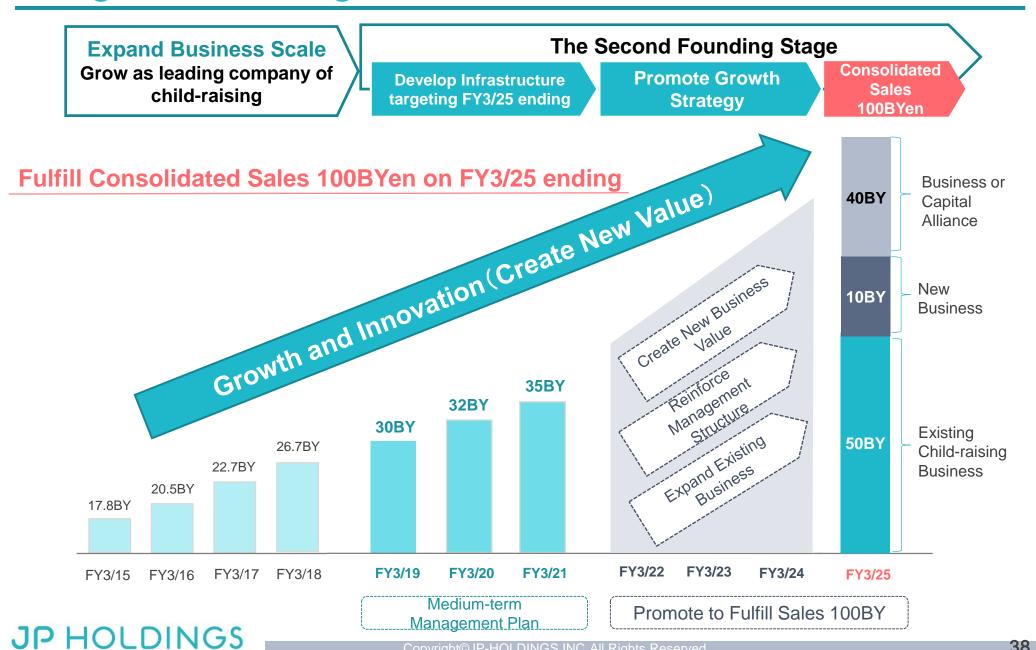
- Pursue safety and relief in facilities and operation
- ■Improve quality of nursery school teachers, strengthen management and educational system
- Expand receiving children by securing nursery school teachers
- Open new nurseries and accept consignment based on rural environment
- ■Promote capital alliance

- Reinforce management structure
- Efficient operation and strong sales promotion
- Change of culture
- Develop workplace environment
- Strengthen human resource development

- Develop and promote new business
 - Utilize know-how and develop new business
 - Promote business or capital alliance entwined with related area of existing business



Long-term Management Vision



Concept of Business Development to Cope with Change of Business Environment Verification of Growth Strategy from FY3/19 to FY3/21 (3Years)



Verify Existing New Business

- Verify overseas child-raising business
- Verify overseas business incl. operation in Vietnam
- Verify private school clubs
- Verify business which provide unique programs while it does not rely on municipal subsidies

Create New Business

- Children as life time customers
- Utilizing website etc., provide goods, services and solutions according to process of childrearing
- Develop infrastructure for New business
- Strengthen sales promotion by organizing development and sales structure
- Verify new business in cooperation with competitors and different industries
- Verify possibility of industrialization regarding various know-how



Business or Capital Alliance

- ■Capital Alliance
- Actively promote capital alliance with competitors or related companies under intensified competitive circumstance (Verify ⇒ Execute)
- ■Business Alliance
- •Business alliance regarding peripheral business of child-raising with different or related industries

Existing Business

External Sales and Consulting of Existing Business

- Utilize know-how of child-raising
- Make packages of various inhouse plans related to childraising business and sell them outside
- Reinforce child-raising facilities opening and operations consulting



Medium-term Management Plan Promote New Businesses

Plan New Membership Business Targeting Nursery Children and Their Family Members

□ Concept of Service

OMembership service which supports growth of children by providing know-hows of child-raising enterprise and unique hands on programs, products and services by utilizing our facilities scale

□Target of membership

ONursery children and their family members (Parents and Grand parents) **Plan to expand our services to other nursery enterprises in the future

□Business Model

- ODevelop unique hands on programs
- OCooperate with other companies and provide unique products and services

Medium-term Management Plan Promote New Businesses

Aim of Membership Services

With keywords "Discovery"⇒"Learn"⇒"Use", we provide various hands on programs to prompt healthy growth of children, develop every single child's personality, exploit his/her ability

Examples of program Extraordinary Planning of Hands on Tour which is **Experience** Different from Ordinary Camps and Tour **Programs Enterprise** by Focusing on "Discovery" "Learn" **Partnership** "Create" etc. **Examples of program Provide** Membership **Ordinary** Support Purchasing **Products** Service of Necessities and **Experience** and **Provide Services Programs Services** depending on age

XEnlarge services in series

etc.

Examples of program

Provide Customized

Lessons of English,

Gymnastics,

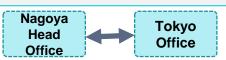
Eurhythmics etc.

Reform Organization to Reinforce Group Salesforce and Organizational Skills

Concept of Organizational Reform

- •Review operations of Nagoya head office and Tokyo office, change structure to promote rapid decision making and centralized management
- •Expand department which develop new facilities and promote new business targeting future growth strategy
- Expand department to operate group (planning corporate strategy and administration)
- Strengthen governance system to manage each department under control of directors

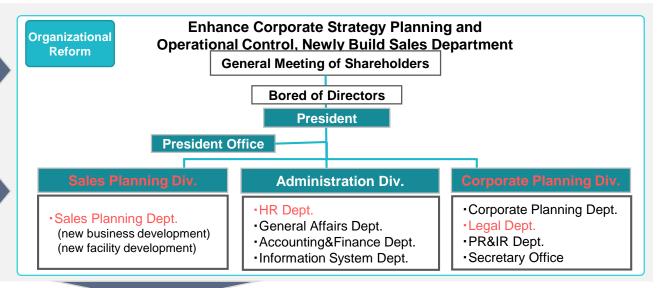
Promote organizational reform of JPHD head office and Tokyo office to expand support function for sales and operational management



 Clarify function of Nagoya head office and Tokyo office

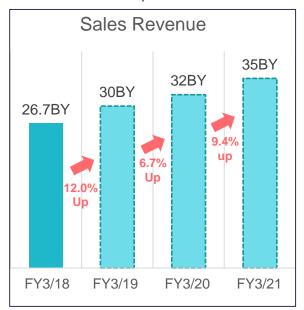
Expand head office function

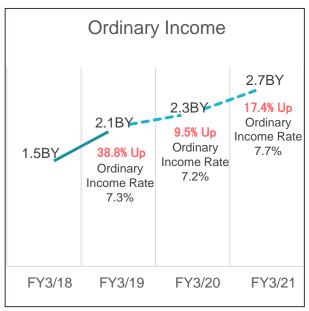
- Fulfill department which manage group operations
- Change organizational structure in which each department corresponds rapidly
- Strengthen function to develop new business for sustainable growth

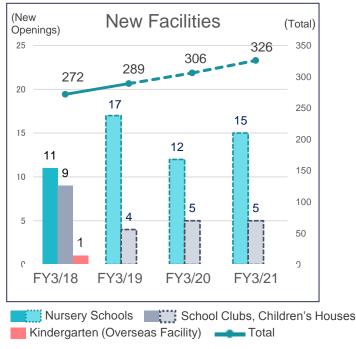


Review Company Regulations Review Performance Evaluation System

Forecast (Consolidated)







Priority measure

- 1. Strengthen safety measures and further improve the quality of child-raising
- 2. Increase the number of children admitted by opening new facilities and increasing the number of nursery school teachers at existing facilities
- 3. Expand investment in human resources (reinforcement of recruitment activities, review of personnel system)
- 4. Ensure thorough compliance and further strengthen corporate governance
- 5. Reorganization aimed at improving management and earnings management systems and management efficiency
- 6. Expand earnings base by developing and promoting new businesses
- 7. Synergy measures (business alliances and capital alliances) in the child-raising support and education industries

Forecast (Consolidated)

	FY3/19	FY3/20	FY3/21
Sales Forecast	30BYen	32BYen	35BYen
Ordinary Income Forecast	2.1BYen	2.3BYen	2.7BYen

Forecast of New Opening

	Nursery	Estimated number of			
	Estimated number of openings	Estimated number of children admitted in the first year	school clubs and children's houses consigned		
FY3/19	17 facilities	650 children	4 facilities		
FY3/20	12 facilities	580 children	5 facilities		
FT3/21	15 facilities	630 children	5 facilities		

^{*}The estimated number of nursery schools, and estimated number of school clubs and children's houses consigned for the fiscal year ending March 2019 includes the number of facilities that were opened in April 2018

Concrete Measures(1)

- Company-led childcare business: Opened 2 company-led nurseries in Sep. 2018 in Okinawa
 - Started company-led childcare business to cope with diversified needs of nurseries and provide flexible services



Outline of the Facilities								
Name	Asc Akebonokaiho Nursery School	Asc Noborikawa Nursery School						
Location	Naha-shi, Okinawa	Okinawa-shi, Okinawa						
Capacity of First Year	60 children	50 children						
Operating Hours	7:00-19:00 (MonSat.)	7:00-19:00 (MonSat.)						

- Overseas Childrearing Business: Opened 2 kindergartens in Sep. 2017 in Vietnam
 - COHAS DA NANG Opened on Sep. 12, 2017

Operated by 100% wholly owned subsidiary "COHAS VIETNAM CO., LTD"

Outline of the Facility						
Name COHAS DA NANG						
Location	Da Nang City, Vietnam					
Enrollment Limit	200 children					
	Entrance fee 2,000,000 VND					
Fee	/at the time of entry					
	Nursery fee 5,700,000 VND /month					
Operating Hours	6:45-18:00 (Mon Sat.)					

Outline of the Operator						
Name	COHAS VIETNAM CO., LTD					
Location	Da Nang City, Vietnam					
	Naoto Nishii, Representative Director					
Representative	(Served concurrently as director of					
	JP-HOLDINGS, INC.)					
Business	Early childhood education business					
Capital	6,834,000,000 VND					
Capital	(100% investment by JP-HOLDINGS, INC.)					
Established	April 14, 2017					



Concrete Measures(2)

Private School Club (AEL)

Opened AEL Yushima in Sep. 2016 and AEL Yokohama Business Park in Apr. 2017

Provide unique program without subsidy from municipalities



Measures to
pass junior
high school
entrance exam
English, arithmetic,
etc.



Consulting for newly opening and operation of childrearing facilities

- Contracted (Incl. consecutive contracts from previous year): 11
- Prospective new contracts:3

Appendix

Comparison of Kindergartens, Nursery Schools and Licensed Children's Schools

	Kindergarten	Nursery School	Licensed Children's School (Kindergarten/Nursery School Cooperation type)						
	Act on Child Education and Childcare Support (Defines the framework of cross-ministerial and unified payments in the Cabinet Office)								
Underlying Laws/Regulations	Section 3 of the School Education Act (Under the jurisdiction of the Ministry of Education, Culture, Sports, Science and Technology)	Article 7 (1) of the Child Welfare Act (Under the jurisdiction of the Ministry of Health, Labour and Welfare)	Article 7 (1) of the Child Welfare Act Article 2 (7) of the Licensed Children's School Law (Under the jurisdiction of the Ministry of Education, Culture, Sports, Science and Technology & the Ministry of Health, Labour and Welfare)						
Type of Facility	School	Child welfare facility	School and child welfare facility						
Target Children*	1 st certification	2 nd and 3 rd certification	1st, 2nd and 3rd certification						
Basis of Education and Childcare Content	Kindergarten Education Guidelines	Nursery School Childcare Guidelines	Licensed Children's School Education and Childcare Guidelines						
Daily Education and Childcare Time	4 hours as standard	8 hours as standard	Hours depending on the children (8 hours for children requiring childcare and 4 hours for children requiring education) as standard						
Number of Education and Childcare Days in a Year	39 weeks or more	No stipulations	Depending on the regional conditions						

^{*1}st certification: Children of 3 years old or older requiring education / 2nd certification: Children of 3 years old or older requiring childcare / 3rd certification: Children under 3 years old requiring childcare



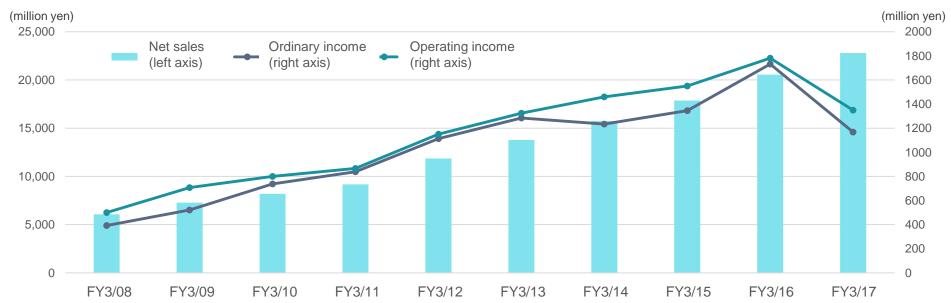
Overview of School Clubs and Children's Houses

	School Clubs			
	After-school Children's Health Promotion Business	After-school Children's Classroom Promotion Business	Children's Houses	
Underlying Laws/Regulations	Article 6-3 (2) of the Child Welfare Act (Under the jurisdiction of the Ministry of Health, Labour and Welfare)	Implementation of After-school Children's Plan Promotion Business (Under the jurisdiction of the Ministry of Education, Culture, Sports, Science and Technology)	Article 40 of the Child Welfare Act (Under the jurisdiction of the Ministry of Health, Labour and Welfare)	
Nature of the Facility	The aim is to provide a place for appropriate fun and lifestyles for children enrolled in elementary school whose parents are not at home after school due to work and foster them healthily by using a facility such as child welfare facilities after school.	This aims to establish safe and secure activity bases (locations) for children using spare classrooms in schools after hours or on the weekends. These provide opportunities for learning and a variety of experiences/exchange activities for children on a regular and continuous basis with the participation of local residents.	This aims to offer healthy fun to children in the community, promote their health and nurture emotions. (one of children's recreational facilities)	
Target Children	Grades 1 to 3 in elementary school (However, it is also possible to target children in special support elementary schools and elementary school children in grades 4 and above)	All children in the community (regardless of whether infants, children or students and regardless of whether their parents work or not)	All children under the age of 18	
Basis of Education and Childcare Content	After-school Children's Health Promotion Business Action Guidelines After-school Children's Club Guidelines	After-school Children's Classroom Promotion Business Action Guidelines	Children's House Guidelines	
Daily Education and Childcare Time	3 hours or more on average (However, this is 8 hours or more as a general rule on Saturdays, school holidays and long-term holiday periods)	4 hours or less on average (However, this is 8 hours or less as a general rule on Saturdays, school holidays and long-term holiday periods)	Set in accordance with the situation in the community (e.g. the age of the target children and convenience of	
Number of Education and Childcare Days in a Year	250 days or more as a general rule (However, this can be 200 days or more depending on the form of the user's needs)	Less than 250 days as a general rule	parents)	

Consolidated Results (Highlights)

	FY3/09	FY3/10	FY3/11	FY3/12	FY3/13	FY3/14	FY3/15	FY3/16	FY3/17	FY3/18
Net sales (million yen)	7,272	8,194	9,166	11,867	13,789	15,747	17,868	20,552	22,799	26,779
Operating income (million yen)	521	738	839	1,114	1,285	1,234	1,345	1,732	1,168	1,303
Ordinary income (million yen)	707	800	866	1,150	1,325	1,460	1,550	1,781	1,350	1,582
Net income attributable to owners of parent (million yen)	440	444	500	653	717	837	904	1,071	661	910
Net income per share (Yen)	5.98	6.06	6.67	7.83	8.60	10.03	10.84	12.84	7.87	10.70

* Net income per share is the amount that reflects the stock split.



Consolidated Results (Balance Sheet / Statement of Cash Flows)

	FY3/09	FY3/10	FY3/11	FY3/12	FY3/13	FY3/14	FY3/15	FY3/16	FY3/17	FY3/18
Total assets (million yen)	4,275	5,763	9,432	9,808	10,876	13,521	18,882	21,126	24,002	25,761
Net assets (million yen)	1,546	1,903	3,559	3,977	4,452	5,034	5,606	6,279	6,854	7,756
Shareholders' equity ratio (%)	36.1	32.9	37.7	40.5	40.9	37.2	29.7	29.7	28.5	30.1

	FY3/09	FY3/10	FY3/11	FY3/12	FY3/13	FY3/14	FY3/15	FY3/16	FY3/17	FY3/18
Cash flows from operating activities (million yen)	672	378	915	1,205	1,173	1,038	1,294	1,804	1,878	1,865
Cash flows from investing activities (million yen)	- 363	- 906	- 1,808	- 821	- 1,268	- 3,638	- 3,959	- 2,449	- 3,305	- 1,292
Cash flows from financing activities (million yen)	- 157	412	2,473	- 219	514	1,220	3,748	1,553	1,646	- 135
Year-end balance of cash and cash equivalents (million yen)	1,137	1,022	2,602	2,768	3,188	1,808	2,891	3,798	4,017	4,455

Dividends

The basic policy of our company is to continue paying a performance-linked dividend with a payout ratio of around 30% while maintaining the necessary internal reserves for future business development and to strengthen our management structure.

	FY3/09	FY3/10	FY3/11	FY3/12	FY3/13	FY3/14	FY3/15	FY3/16	FY3/17	FY3/18
Amount of dividend per share (yen)	1.90	2.00	2.90 Commemorati ve dividend: 0.50 yen	3.00 Commemorati ve dividend: 0.50 yen	3.20	3.60	4.00	5.00	2.50	3.50
Payout ratio (%)	31.7	33.0	43.4	38.3	37.2	35.9	36.9	38.9	31.8	32.7

The amount of dividend per share reflects the stock split.

NADESHIKO Brand

We were selected as "NADESHIKO Brand" in FY2015, FY2016 and FY2017 consecutively. We will continue to promote women's participation and advancement in the workplace proactively and aim to enhance corporate value.







Forecast Precautions

This document contains forecasts about the future. However, these are predictions that have been made by our company based on the information available at the time of publication. The reality may be significantly different from our predictions due to economic conditions and market trends. Furthermore, this document is not intended to solicit investment. We are under no obligation to amend or change the information pertaining to forecasts contained in this document even if we obtain new information in the future.

Inquiries:

15-31, Aoi 3-chome, Higashi-ku, Nagoya-shi, Aichi

JP-HOLDINGS, INC.

Akihiko Fukuoka, Director

TEL: 052-933-5419 FAX: 052-933-5163